

CE

Features

- Charger forlithium batteries (Li-ion,LiFePO4 and lithium manganese), Lead-Acid batteries and NIMH
- •Built- in 4 stage charging curve(For Lithium batteries) and 3 stage charging curve(For Lead-Acid batteries)
- •Universal AC input, wide range cover 90-264V
- Small size
- •High efficiency, >90% at AC 90V input
- •Protection: Short circuit, OCP, OVP & reverse polarity
- 1 years warranty

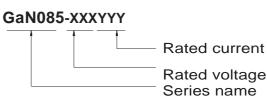
Applications

- •Power tools & Drones
- Electric scooter
- Surveillance system
- •Consumer electronic devices

Description

GaN085 is a single output 85W AC/DC desktop type charger with 4 and 3 stage charging curve, The different curves are suitable for different batteries, such as Lead- acid batteries (gel, flooded and AGM) and Lithium batteries (Li-ion, LiFePO4 and Lithium manganese).

■ Mode Encoding



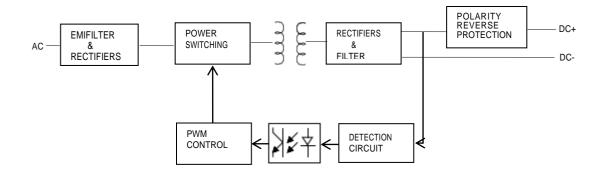




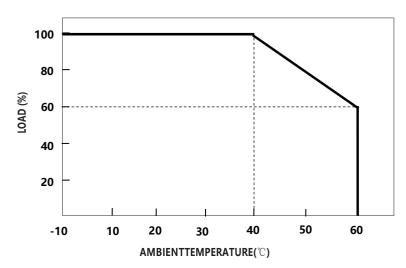
SPECIFICATION(Li-Fe battery charger)

	MODEL	GaN085-144055		GaN085-288028	GaN085-57	6015	
	Charge voltage	14.4V±1%		28.8V±1%	57.6V±1%		
ОИТРИТ	Charge voltage range	10-14.4V		20-28.8V	40-57.6V		
	Charge current	5.5A±10%		2.8A±10%	1.5A±10%	1.5A±10%	
	Pre-charge current	1.1A±10%		0.56A±10%	0.3A±10%	0.3A±10%	
	Charge-end current	≤0.55A ±20%		≤0.28A ±20%	≤0.15A ±2	≤0.15A ±20%	
		79.2W		80.64W	86.4W	86.4W	
	Recommended battery capacity			3 - 20Ah		1.5 -12Ah	
	Note.3						
	Leakage current from battery (Typ.)	≤2mA					
CHARGE INDICATOR	LED indication	LED1 on:25% Capacity; LED1 - LED2 on: 50% Capacity; LED1 – LED3 on: 75% Capacity; LED1 – LED4 on: 100% Capacity; LED1 – LED4 flashing : error					
INPUT	Rated input voltage	100 - 240VAC 50 / 60Hz					
	Input voltage range Note.4	90 - 264VAC					
	Power factor (Typ.)	PF>0. 55@AC100V, full load					
	Input current (Typ.)	1.3A@115VAC					
	Inrush current (Typ.)	Cold start 75A @230VA0	U				
	Standby input power	<1W		000/	00.50/		
	Efficiency (Typ.) Short circuit	93% Yes		93%	92.5%		
PROTECTION							
	Over voltage	Yes					
	Reverse polarity	Yes					
	Over temperature						
ENVIRONMENT	Working temperature	-10 - +40°C (Refer to " Derating Curve")					
	Working humidity	0 - 90% RH					
	Storage temperature, humidity	-40 - +70 °C, 0 - 95% RH					
	Cooling	Natural convection					
	Vibration resistance	10 - 50Hz, 2G 10min. 1cycle, 60min. each along X, Y, Z axes					
SAFETY&EMC (Note.6)	Max. temperature rise	< 40℃ on casing					
	Hi-Pot Insulation	i/p to o/p: 3000V (1 min)					
	Safety standards	IEC62368-1					
	EMC Emission	Parameter	Standard EN55032 F	OC DADT45		Test Level I Note	
		Conducted Radiated	EN55032 F			Class B	
		Harmonic Current	EN61000-3-2			Class B	
	ENG HAMINIEW	Voltage Flicker EN61000-3-3					
	EMC IMMUNITY	EN61000-4-2, EN61000-4-3, EN61000-4-4, EN61000-4-5, EN61000-4-6, EN61000-4-8, EN61000-4-11					
OTHERS	MTBF						
	Dimension	114*68.4*29mm(L*W*H)					
	Weight	250g					
NOTE	 Modification for charger specification may be required for different battery specification. Please contact battery vendor and Green digital power for details. 						
	$2. All \ parameters \ NOT \ specially \ mentioned \ are \ measured \ at \ 230 VAC \ input, \ rated \ load \ and \ 25 ^\circ C \ of \ ambient \ temperature.$						
	This is Green suggested range. Please consult your battery manufacturer for their suggestions about maximum charging current limitation.						
	4. Derating may be needed under low input voltages. Please check the derating curve for more details.						
	5. This protection mechanism is specified for the case the short circuit occurs after the charger is turned on.						
	6. The battery charger is considered as an independent unit, but the final equipment still need to re-confirm that the whole system complies with the EMC directives.						
	7. AC Inlet is ICE320-C8, DC cord is 1.5m 2*18AWG wires, DC terminal is defined when order.						

■ Block Diagram



Derating Curve



static Characteristics

