





■ Features

- · Charger for lithium batteries (Li-ion,LiFePO4 and lithium manganese) and Lead-Acid batteries
- Built- in 4 stage charging curve(For Lithium batteries) and 4 stage charging curve(For Lead-Acid batteries)
- Universal AC input / Full range(90-264V~)
- Built- in active PFC function
- Protection: Short circuit / Over voltage /Over temperature /Battery over voltage / Battery reverse polarity protection
- 1 years warranty

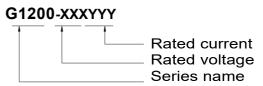
Applications

- Radio system backup solution
- · Electric scooter charger
- Surveillance system
- Electric motorcycle\Electric sweeper

Description

G1200 is a single output 1200W AC/DC desktop type charger with 4 and 3 stage charging curve In addition to the embedded pre-defined charging curves, the default curve is programmable and thus able to accommodate different types of batteries, such as Lead- acid batteries (gel, flooded and AGM) and Lithium batteries(Li-ion,LiFePO4 and Lithium manganese).G1200 can be set different charging voltage value, charging current value and charging end current value through USB, according to customer's own requirements. The LCD screen of G1200 can display the voltage, current, capacity, preset voltage and current.

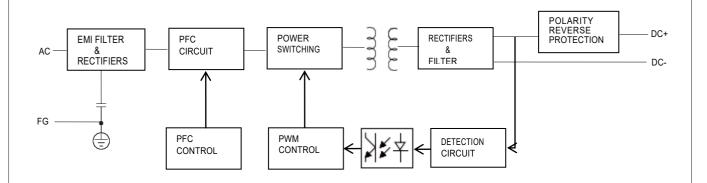
■ Mode Encoding



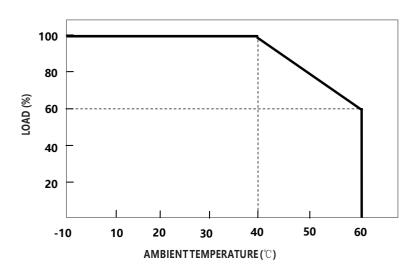
MODEL		G1200-648180			
-		64.8V±1%			
ОИТРИТ					
	Charge current	45.0-64.8V			
		18.0A±10%			
		3.6A±10%			
	Charge-end current	≤1.8A ±10%			
	Rated power	1166.4W			
	Recommended battery capacity Note.3	15 - 60Ah			
	Leakage current from battery (Typ.)	≤1mA			
CHARGE INDICATOR	LCD display	Display voltage(Display error ± 2%), current(Display error ± 6%), capacity			
COMMUNIC ATION FUNCTION		The battery type (Lead acid, Lithium battery,LiFePO4 battery), charging voltage and charging current can be set by USB interface, Communication with external devices via CAN or RS485.			
INPUT	Rated input voltage	100 - 240VAC 50 / 60Hz			
	Input voltage range Note.4	90 - 264VAC			
	Power factor (Typ.)	PF>0. 96 @full load			
	Input current (Typ.)	14A@100VAC			
	Inrush current (Typ.)	Cold start 75A @230VAC			
	Standby input power	< 6W			
	Efficiency (Typ.)	93%			
PROTECTION	Short circuit Note.5	Protection type : Shut down output			
	Over voltage	>3.7V*N			
	Reverse polarity	By internal relay			
	Over temperature	Shut down output, recovers automatically after temperature goes down			
ENVIRONMENT	Working temperature	-10 - +40°C (Refer to " Derating Curve")			
	Working humidity	0 - 90% RH			
	Storage temperature, humidity	-40 - +70°C, 0 - 95% RH			
	Cooling	Fan convection			
	Vibration resistance	10 – 50Hz, 2G 10min. 1cycle, 60min. each along X, Y, Z axes			
	Max. temperature rise	< 40°C on casing			
	Hi-Pot Insulation	i/p to o/p: 3000V (1 min)			
	Safety standards	IEC62368			
CAFETVO	EMC Emission	Parameter	Standard	Test Level I Note	
SAFETY& EMC (Note.6)		Conducted	EN55032 FCCPART15	Class B	
		Radiated	EN55032 FCCPART15	Class B	
		Harmonic Current	EN61000-3-2	T	
		Voltage Flicker	EN61000-3-3		
	EMC IMMUNITY	EN61000-4-2, EN61000-4-3, EN61000-4-4, EN61000-4-5, EN61000-4-6, EN61000-4-8, EN61000-4-11			
	MTBF	30000H			
OTHERS	Dimension	265*134*60mm (L*W*H)			
	Weight	2500g			
NOTE	Modification for charger specification may be required for different battery specification. Please contact battery vendor and Green digital power for details. All parameters NOT specially mentioned are measured at 230VAC input, rated load and 25°C of ambient temperature. This is Green suggested range. Please consult your battery manufacturer for their suggestions about maximum charging current limitation. Derating may be needed under low input voltages. Please check the derating curve for more details. This protection mechanism is specified for the case the short circuit occurs after the charger is turned on. The battery charger is considered as an independent unit, but the final equipment still need to re-confirm that the whole system complies with the EMC directives. For guidance on how to perform these EMC tests, please refer to "EM I testing of component power supplies."				



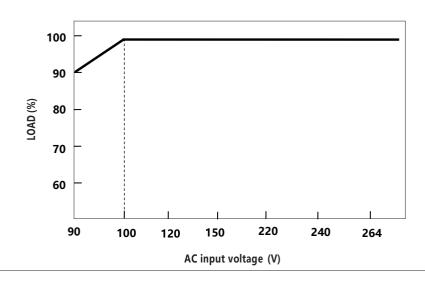
■ Block Diagram



Derating Curve



static Characteristics

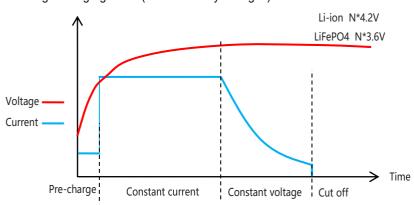




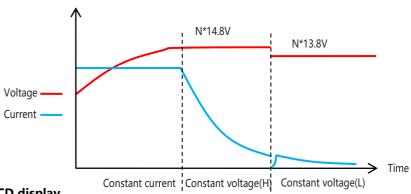
■ Function Manual

1. Charging Curve

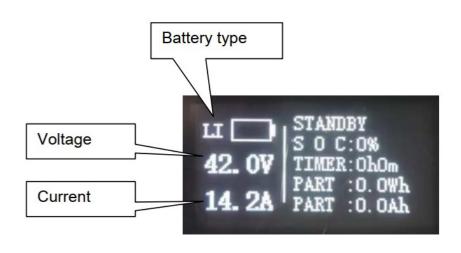
4 stage charging curve(Li-ion battery charger)



© 3 stage charging curve(Lead-Acid battery charger)

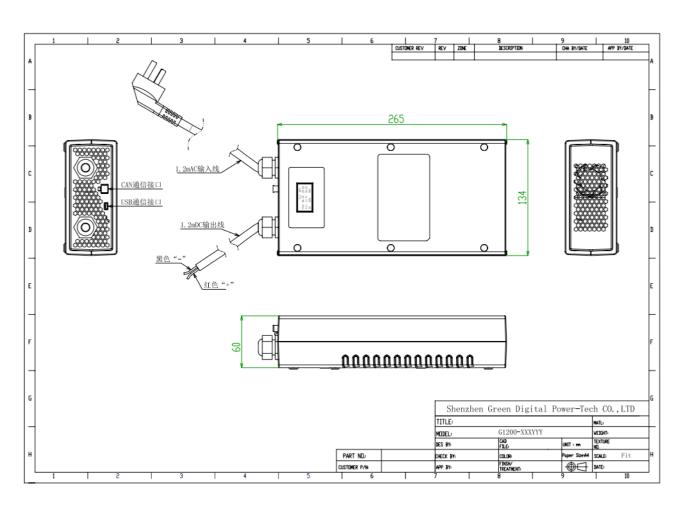


2. LCD display

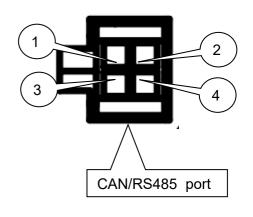




■ Mechanical specification



Communication Terminal Pin No. Assignment



Pin No.	Assignment
1	CANH/RS485-B
2	5V+
3	CANL/RS485-A
4	5V-